# **GUBI**®

Designed by Robert Dudley Best

#### PRODUCT



# COLOURS



+ style code

#### DESCRIPTION

Bestlite has been in continuous production since 1930. Robert Dudley Best created Bestlite design. He was highly influenced by the Bauhaus. In the past 80 years, people appreciated the lamps and it decorates many homes, hotels and restaurants worldwide. Loved by architects, designers and design aficionados throughout its 80-year history, today, Bestlite enjoys global iconic status.

#### VERSION - BESTLITE FLOOR LAMP BL5

Shade: Charcoalblack, Matt-White or Grey Tube and arm: Brass with lacquered surface

Shade and base: Brass with lacquered surface Tube and arm: Brass with lacquered surface

RAL codes are indicative

- Fabric wire Black:
- Charcoal black/Brass / White inside // RAL 9011 / RAL 9003 // Gloss level 20 / Gloss level 20 Grey w/Brass / White inside // RAL 2604005 / RAL 9003 // Gloss level 30 / Gloss level 20
- Brass w/Brass / White inside // / RAL 9003 // / Gloss level 20
- Fabric wire Off-White
- Matt-White w/Brass / White inside // RAL 9003 / RAL 9003 // Gloss level 20 / Gloss level 20

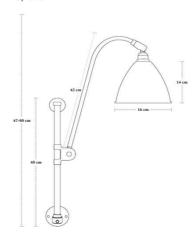
Please contact us for other colours or finishes.

# VERSION

Order item - look for part number in the pricelist.

Series contains the following:

BL5, BL6, BL7, BL10



#### FACTS

MEASUREMENT - L X W X H MM Lamp height: 470-800 mm Tube length: 480 mm Shade height: 140 mm Shade diameter: Ø160 mm Cord - total length w/sw: App. 2400 mm Cord - exposed out of lamp: App. 2000 mm

WEIGHT ITEM - LAMP INCL. WIRE 1323 g

PACKAGING TYPE

White cardboard box w/ 5ply corrugated

PACKAGING MEASUREMENT - L X W X H CM L:22 x W:61 x H:26 cm

WEIGHT PACKAGING - MATERIAL TYPE

- Paper Egg crate: 800 g Bestlite key: 18 g
- PE polybag: 1 g
- Screws: 4,5 g PE polybag: 60g
- Cardboard outside: 800 g
- Cardboard top: 84 g

WEIGHT PACKAGING - TOTAL

NUMPER OF PARCELS

LIGHT SOURCE

- Socket: E14 base Recommended light source: All fluorescens light bulbs
- Recommended wattage: 9 W  $\approx$  (40 WATT incand Max wattage: 13 W
- Recommended light source: Halogen light bulb Recommended wattage: 28 W = (40 WATT incandeso Max wattage: 28 W

- All lamps can be fitted with a dimmer. Please contact your local electrician.
- Lightbulb not included



Designed by Robert Dudley Best

#### CLEANING AND MAINTENANCE

Use a soft damp cloth when cleaning your Bestlite lamp. Do not use household cleaners.

#### ACCESSORIES

**ENVIRONMENT** 

TESTS


# CERTIFICATION AND LABELS


#### CE-CERTIFIED




# **INSTALLATION INSTRUCTIONS**

It's a practical tool that enables you to fasten the lamp arm. Simply use it like a screwdriver in the slot in the Bestlite nut.







No cord, no switch (to be monted directly on electrical outlet)

- Euro voltage: 230 V
- Frequency: 50 Hz Supply voltage: AC power ~ Normally Closed IP20



CE

Class II / Double insulated

Item no.: 001-0513X



res accepted for mounting on a flammable base

KOMPONENTS 01 // Shade Ø16 05 // Lamp holder

10 // Insulating ring 11 // Internal shade ring

12 // External shade ring

13 // Lamp holder cover 15 // Universal joint 16 // Bestlite arm

18 // Bestlite "clip" 19 // Bestlite nut

20 // Bestlite bolt 21 // Tension spring 22 // Fibre washer

23 // Cord grip 24 // Cord grip cover

25 // Acetate

44 // Top bracket 45 // Wall bracket

49 // Screw 9x19 mm 50 // Screw 6x36 mm.

51 // Mounting plate Ø7 cm

#### MATERIAL

Shade: Charcoalblack, White or Grey Tube and arm: Brass with lacquered surface

Shade and base: Brass with lacquered surface Tube and arm: Brass with lacquered surface